

# Spare parts list series FEDERICA TURBO PLUS

# Edition 03/2017



# **Spare parts list**

## **1 REPLACEMENT PARTS CATALOGUE**

This catalogue includes all the replacement parts required for the maintenance and service of boilers. This edition of the catalogue supersedes all previous editions.

### 2 MODELS AND SPECIFICATIONS

Boilers differ in basic characteristics:

## 2.1 Maximum useful heating power during operation as a building heat source

The models are available with different maximum useful heating power when used as a building heat source. Each of these models is identified by its own model number:

Models 24 (24kW), 32 (32kW)

## 3 MODEL IDENTIFICATION CODE/SERIAL NUM-BER

Every boiler produced by carries its own model identification code/serial number.

It is important for the service centre to mention this number when contacting the factory (the number must be listed on guarantee claims and service reports; when making requests for technical information, etc.). The following is a breakdown of the model identification code/serial number and its meaning (reading from left to right):

- A) The maximum useful heating power during operation as a building heat source.
- B) The type of boiler according to its functions
- C) The type of gas used by this boiler. The letter "N" is used for Natural gas; the letter "G" is used for liquefied petroleum gas (LPG).
- D) The first five numbers are the actual serial number.
- E) The last four numbers indicate the month (first two numbers) and the year of construction.

## These numbers are used in this catalogue to distinguish between versions of the same model with different modifications.

B) Type of boiler
D) Serial number
FEDERICA 24 TURBO PLUS N210560317
A) Maximum
C) Type of gas used
E) Month and year

of construction

A) Maximum C) Type of gas used useful heating by this boiler power during operation as a building heat source

### **4 REPLACEMENT PARTS CODE**

Each currently available replacement part is uniquely identified by its own replacement parts code. The replacement parts code consists of a table code and a position code.

### 4.1 Table code

The table code is a sequence of letters and numbers which uniquely and clearly identify each table. The table code can be found on the upper right of each table (see 4.3).

A validity chart for the table is located at the bottom of the table. This chart lists the models covered by the table.

24 TURBO PLUS		
32 TURBO PLUS	32B TURBO PLUS	

### 4.2 Position Code

The position code is a number which is used to identify a particular object on the table.

To make identification easier, position codes for kits have a different format from position codes for individual parts.

515	Position code for a kit	Position code for an	125
	(or assembly)	individual part	125

A label can be found next to the position code. This label is used to provide additional information on the replacement part and makes identification of the part easier:

A – Type of gas

515 G20 125 G20 G20 = Natural gas

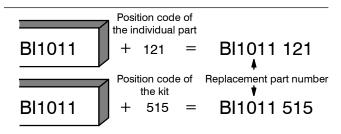
 $515_{G30-G31}$   $125_{G30-G31}$  G30-G31 = Butane-Propane (LPG)

B – Validity restrictions					
515 (24)	125 <sub>(24)</sub>	For model FEDERICA 24 TURBO PLUS, only			
515 (В)	125 <sub>(B)</sub>	For model FEDERICA 32B TURBO PLUS			

### 4.3 Composition of the replacement part code

Each replacement part code includes a table identification code and a position code. A position code is only listed for replacement parts which are currently available.

The replacement part code consists of the table code (which can be found on the upper right of the table) plus the position code (in two formats: individual part or kit).



The components of a kit are enclosed in a broken line. A kit may contain other complete kits, or portions of other kits.

In some tables, a replacement part may be identified with an arrow and a complete replacement part code (table code + position code). This means that the part is available, but must be ordered with the code listed. Also, any explanatory notes must be read before ordering.

=BI1011 515 =BI1011 515 (24) =BI1011 516 (32)

#### 4.4 Using the replacement parts code

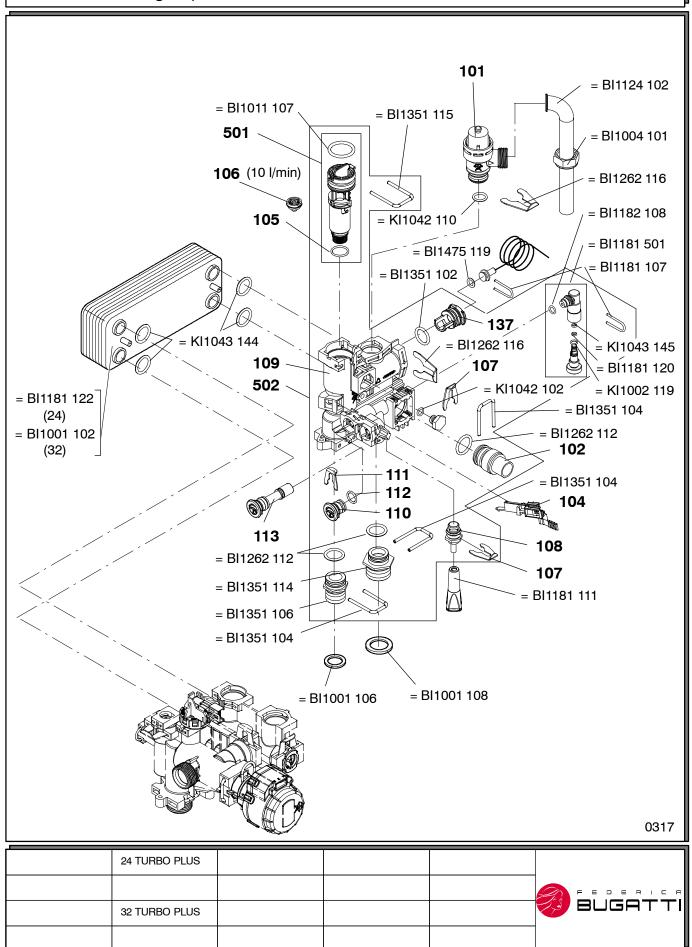
The replacement parts code must be included on all documents which are used in service reports, orders for replacement parts, guarantee claims, etc.

# Spare parts list

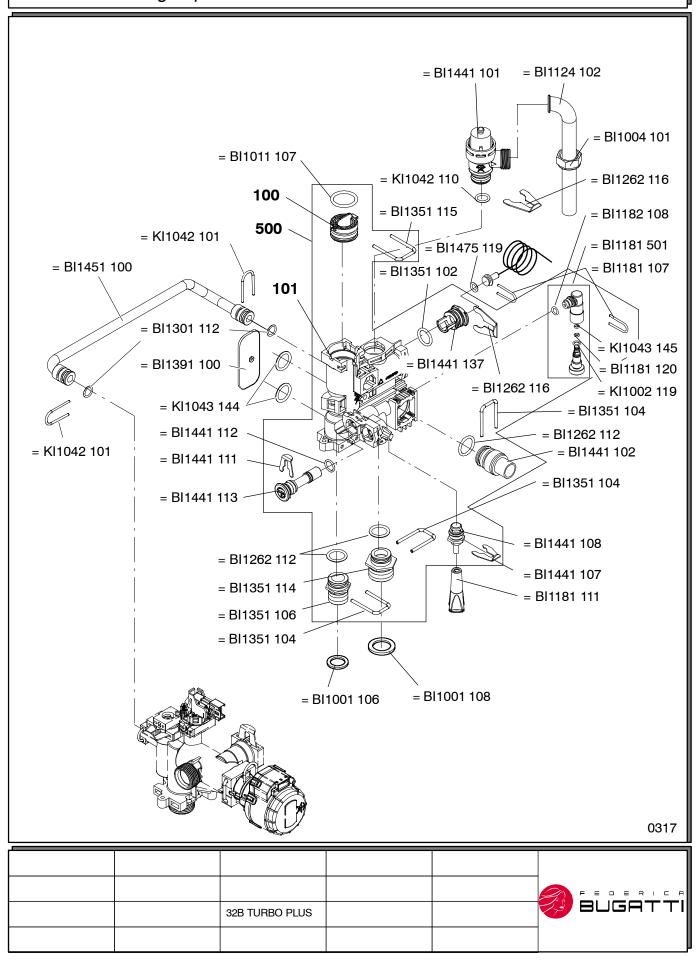
Table		Edition	N° of pages
BI1441 Part 1	Water group	0317	1
BI1461 Part 1	Water group	0317	1
BI1491 Part 1	Water group	0317	1
BI1501 Part 1	Water group	0317	1
BI1562 Part 2	Water group	0317	1
BI1373 Part 3	Gas group	0317	1
BI1383 Part 3	Gas group	0317	1
BI2075 Part 5	Driving panel and electric parts	0317	1
BI2235 Part 5	Driving panel and electric parts	0317	1
BI2255 Part 5	Driving panel and electric parts	0317	1
BI1376 Part 6	External panels, fire chamber	0317	1
BI1566 Part 6	External panels, fire chamber	0317	1
BI1911 Part 1	Spares	0317	1

Part 1 - Water group



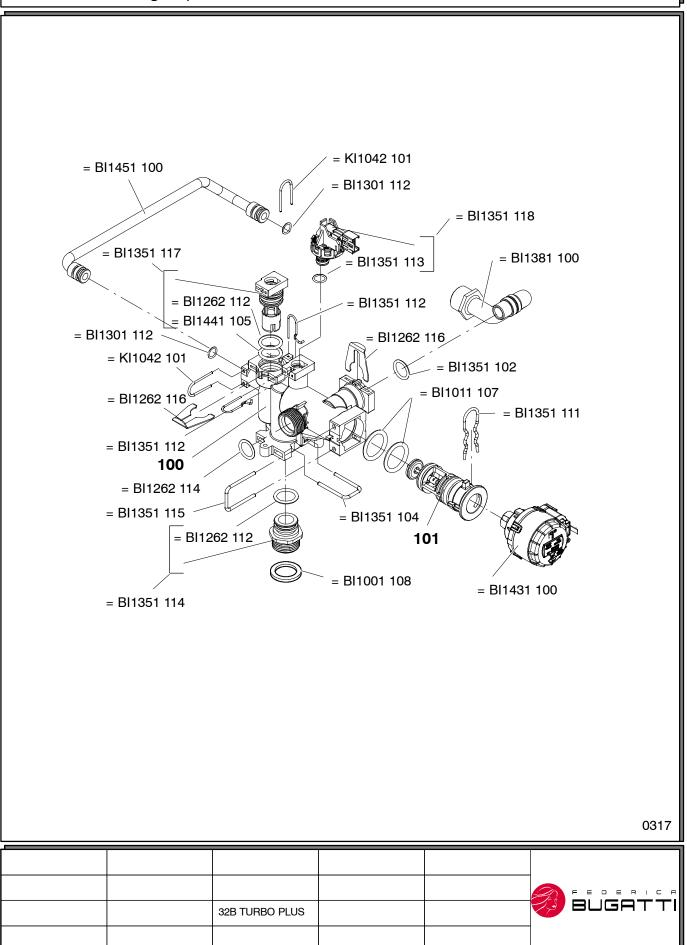


Part 1 – Water group



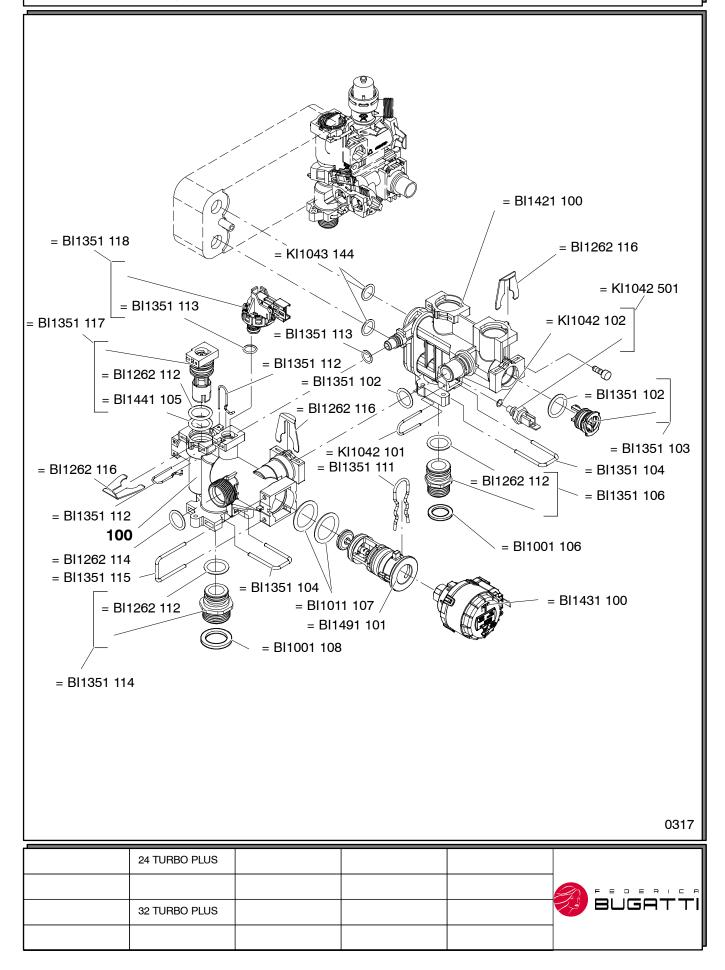
Part 1 - Water group

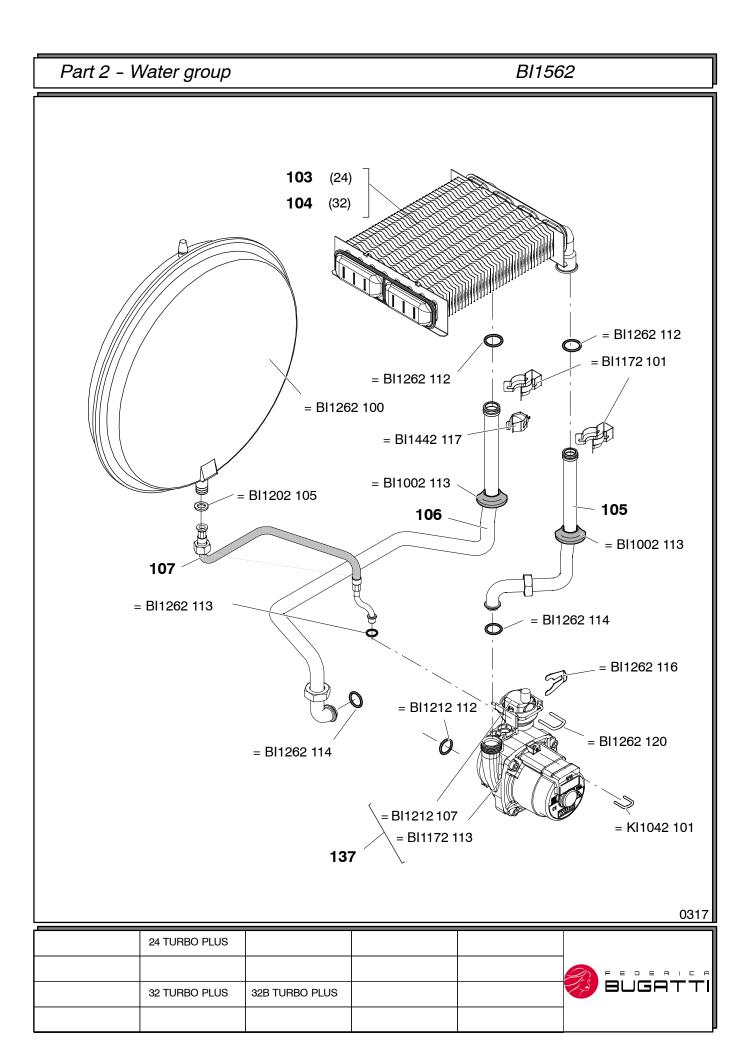
BI1491





BI1501





Part 3 - Gas group

BI1373

